

Statistics and Insights JUNE 2020

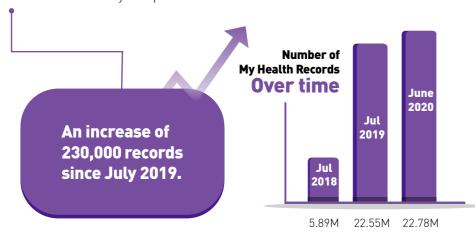
The Australian Digital Health Agency publishes a range of statistics about how My Health Record is being used by healthcare provider organisations and patients. The statistics include information about registrations, document uploads and prescription/dispense documents.

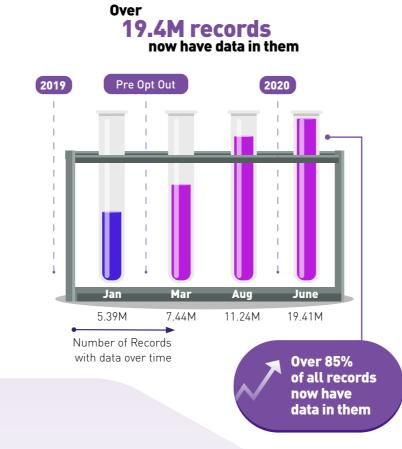
The Big Picture

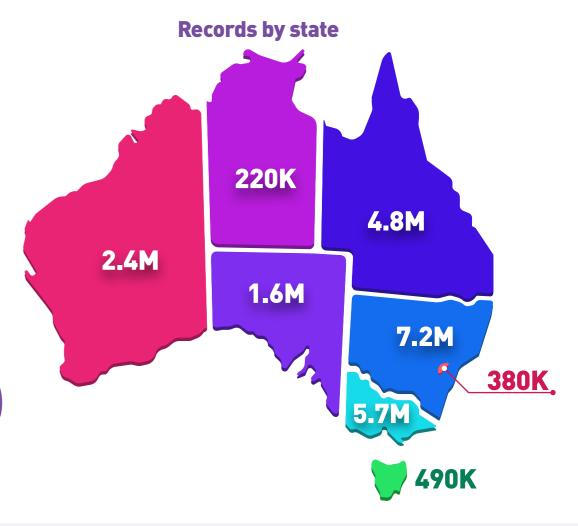


22.78 M Total My Health Records

When you have a My Health Record your health information can be viewed securely online from anywhere, at any time - even if you move or travel interstate. You and your healthcare providers can also access your health information from any computer or device that's connected to the internet.







What's inside?

2.09 B Documents uploaded to My Health Record


From medical histories to the latest blood tests, from pathology reports to advanced care plans, more vital health information is now securely stored and available when needed.



There are 220M documents in the system that have been uploaded by consumers or healthcare providers.

Over 75 M Clinical Documents Documents uploaded by a healthcare provider like hospitals, pathologists and radiologists.







Documents uploaded by government agencies like Services Australia and Veterans' Affairs.





Key Insight

There has been an increase of more than 28% of all records with data in them since March. A recent survey showed that for 25% of healthcare providers using the system it prevented a medicine error.


How are people using it?



Nearly 15 million people had their Immunisation Register uploaded



More than a 50% increase since March due to a bulk upload of these important documents.



"We rely on My Health Record to keep us updated on patient pathology, imaging, medication, dispensing and history records. We can see what other doctors have requested and performed, overcoming the delays waiting for records requested from other practices. We can also see what scripts were dispensed. This helped us a lot with the recent COVID-19 test results, where it was quicker to see the result on the patient's My Health Record than to join the phone queue to get the result."

What are the top 3 documents people have added themselves?



201,200
Health Summaries



60,020 Health Notes



28,190
Advance Care Directive
Custodian Reports



Australians have uploaded over 315,000 documents in total

What do people view the most?



More people are looking at their **Pathology reports** in their record, with more than

160,000 views ~



What about security and privacy?

Dr Yolande Knight,Senior Medical Officer,
Wirraka Maya Health
Service Aboriginal
Corporation



have placed advanced access controls on their records **○**



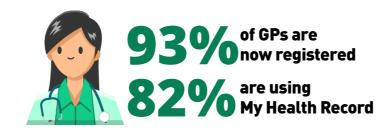
Remember, you can decide which healthcare providers can view or update your record. You can also choose what information you'd like to share.




How are healthcare providers using it?















How have healthcare provider views and uploads changed over time?

Public Hospitals

uploaded 338,000
documents viewed by others

viewed 285,000
documents uploaded by others

uploaded 199,000
documents viewed by others

viewed 444,000
documents uploaded by others



Key Insight

Retail pharmacies and GP's are the biggest healthcare provider contributors of documents to the system but public hospitals are catching up quickly and their viewing activity has overtaken GP's since the start of March.